WakaTime



Carlos Ortiz Sales Manager

E-mail: carlos@wakatime.com Book a demo <u>HERE</u>

También disponible en español



The data you need to back up **your actions**

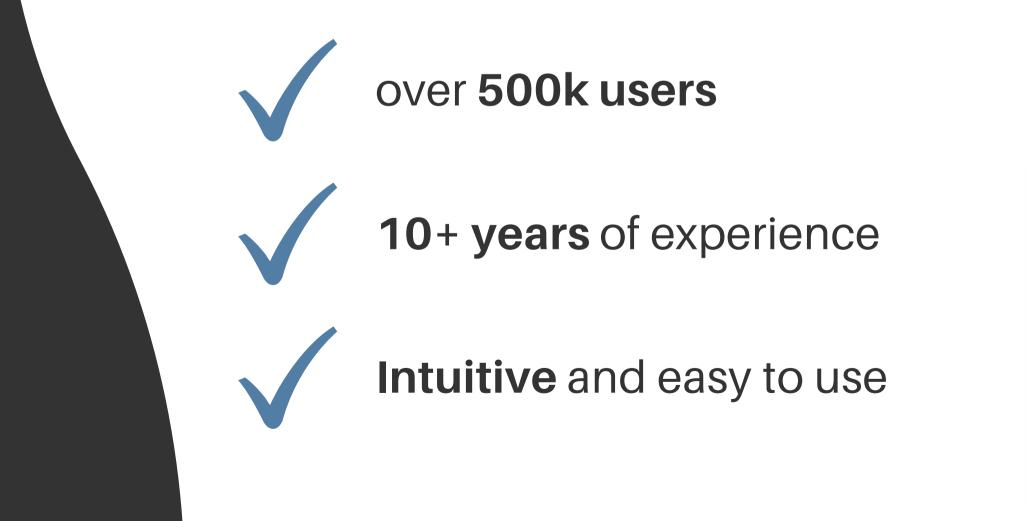



- communication of your remote working team
- Create more accurate estimations of your project timelines
- Easily identify the expert and who to talk to in a project

Dashboard for developers

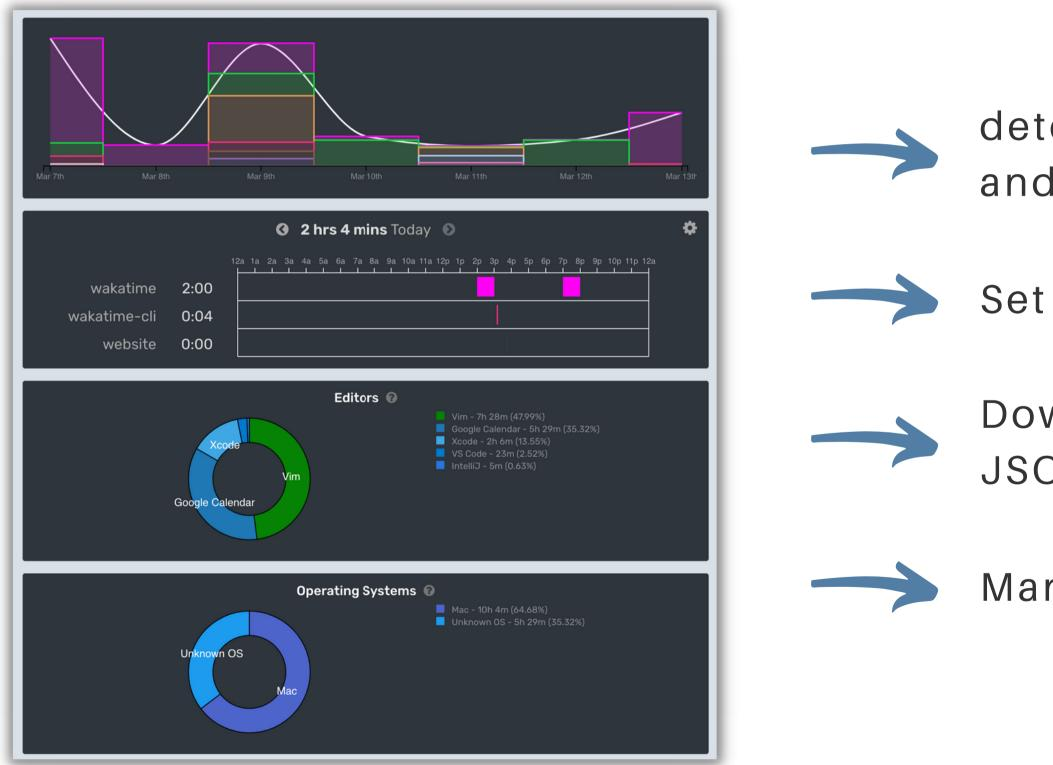
Logs coding activity - fully automated

WakaTime is committed to making time tracking fully automatic for every programmer. By creating open source plugins for IDEs and text editors, we give powerful insights about how you code, and let you get back to what matters most: **creating amazing software.**





Personal Dashboard



detect Projects, languages, and branches automatically

Set programing goals

Download your data as JSON y CSV

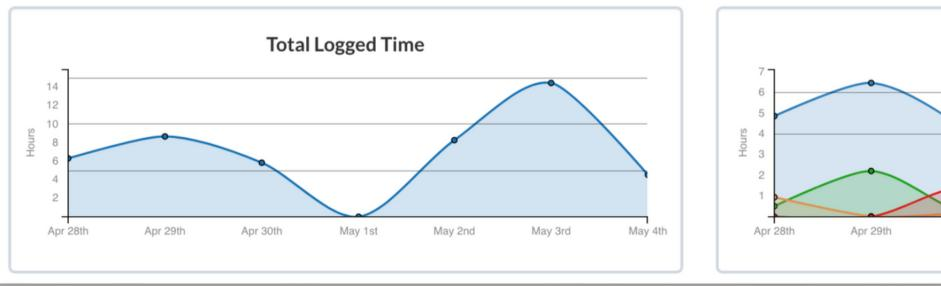
Manage your privacy settings

Measure the success of your Team

Teams · WeCode

47 hrs 49 mins in the Last 7 Days. 🛓

	Contributor	Hours Coded	Daily			
	James	26 hrs 12 mins	3 hrs 4			
	Carlos	10 hrs 6 mins	1 hr 26			
	Adam	7 hrs 37 mins	1 hr 5 r			
	Leonard	3 hrs 52 mins	33 min			



ð	se	tti	ngs	
244	SC	ιι	iigs	

/ Average	
44 mins	
26 mins	
imins	
ins	
Contributors	
Apr 30th May 1st May 2nd May 3rd May 4th	

More information: <u>Team plan</u>

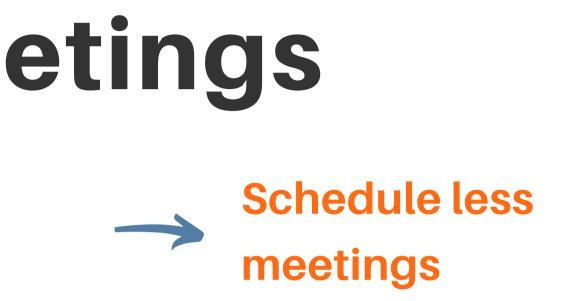
Save time in Meetings

Present your achievements



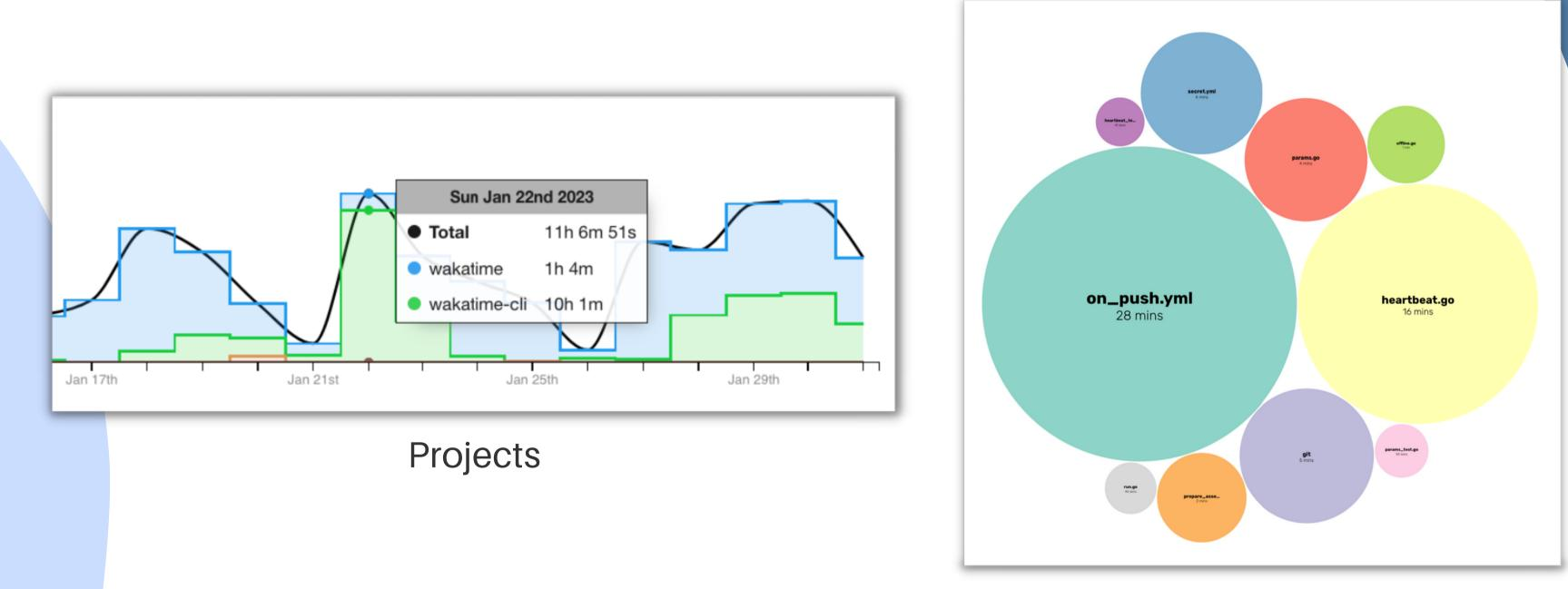
		100	10	0.0	20	40	50	60	70	80	0.5	10-	110	100	10	05
		12a	1a	2a	3a	4a	5a	6a	7a	8a	9a	10a	11a	12p	1p	2p
nknown Project	0:53															
Work Website	0:46															
Client Project 2	0:22															
Client Project	0:17															
Client Project 3	0:14															
Super Project	0:11															

Mor



Projects and Files

Visualize the time you spend working on projects and files



More information: **Projects**



Files

Reports

Receive reports on programming statistics of your team

[weekly][csv] Team Dashboard from Mar 6 2023 until Mar 12 2023 Inbox ×

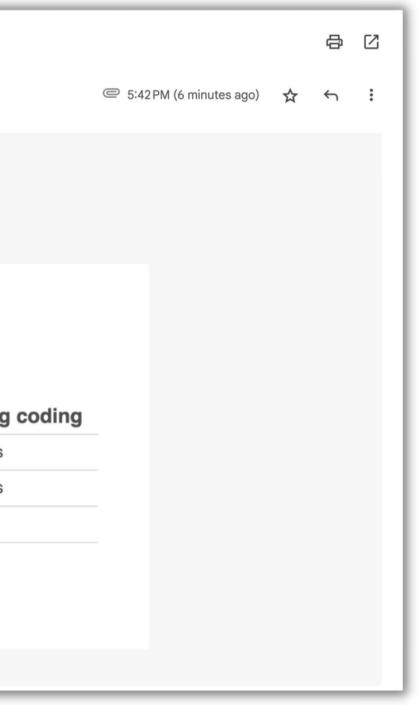


WakaTime <noreply@wakatime.com> to me <

\odot

Your team's dashboard is attached in CSV format.

	Dev	Hours	Hours coding	Daily avg	Daily avg		
	Alan Hamlett	7 hrs 47 mins	7 hrs 17 mins	1 hr 6 mins	1 hr 2 mins		
(Gandarez	5 hrs 48 mins	5 hrs 48 mins	1 hr 9 mins	1 hr 9 mins		
	Amy	4 hrs 2 mins	4 hrs 2 mins	39 mins	39 mins		
,	Vu Nguyen	0 secs	0 secs	0 secs	0 secs		



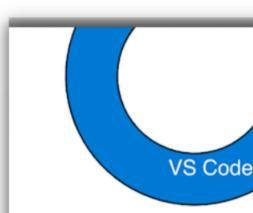


Increases productivity and efficiency

Features/Branches

Gain unparalleled insight into your team's productivity by seeing exactly how long they spend developing new features or fixing bugs.





VS Code - 27h 20m (94.43%)
Zsh - 1h 8m (3.93%)
Vim - 28m (1.64%)

Branches

18 hrs 7 mins	feature/language-detection			
7 hrs 18 mins	feature/ssh-config-parsing			
1 hr 22 mins	bugfix/alternate-project			
1 hr 8 mins	feature/offline-sync			
37 mins	feature/alternate-config-file			
12 mins	bugfix/filtering-remote-files			
6 mins	misc/extra-if			
1 min	misc/integration-test			

Leaderboards

Compete with your team on total coding activity, or who codes the most in a specific language.



Leaderboards · Berlin vs SF 🔒 · (15 members) 🌣

Rank	Programmer	Hours Coded 🚱	Daily Average 🕢	Languages Used
1	Scott	46 hrs 9 mins	6 hrs 35 mins	Text, Python, Transact-SQL, Markdown, Ni
2	🕒 Tim	27 hrs 12 mins	3 hrs 53 mins	TypeScript, JavaScript, JSON, Markdown, O
3	Saul	23 hrs 33 mins	3 hrs 55 mins	CoffeeScript, Markdown, Ruby, Python, SC
4	💮 Yoshua	20 hrs 5 mins	2 hrs 52 mins	JavaScript, Markdown, JSON, VimL, Text, Y
5	🚱 Vu	19 hrs 4 mins	2 hrs 43 mins	JavaScript, JSX, JSON, TAP, Markdown, H1
6	Alan	14 hrs 47 mins	2 hrs 6 mins	Ruby, Swift, Python, HTML, JavaScript, reS
7	🍥 Brian	5 hrs 1 min	43 mins	C, SQL, Makefile, Objective-C
8	Carlos	2 hrs 52 mins	43 mins	C#, Transact-SQL
9	🛑 Rene	2 hrs 19 mins	27 mins	JavaScript, HTML, CSS, SCSS, Sketch Draw
10	😝 AJ	1 hr 12 mins	18 mins	Markdown, Python, Go, JSON

Connect your workspace and get automated data

<u>60+ Open source editor plugins</u>





RubyMine

RM

Neovim



Xcode



Excel



Aug









More information: <u>Plugins</u>





Emacs







Popular integrations

I Bitbucket

by WakaTime 🔮 See time spent coding per Bitbucket commit, issue, or pull request.

GitHub

by WakaTime 🔮

See time spent coding per GitHub commit, issue, or pull request.

Google Calendar

by WakaTime 🔮 Import meetings from Google Calendar to display on your WakaTime dashboard.

1 Office 365

by WakaTime 🔮 💮

Share each GitHub, Bitbucket, or GitLab commit with your team on Office 365. The time spent coding for the commit is included in the Office 365 message to your team.

🗱 Slack

by WakaTime 🔡 🕀

Share each GitHub, Bitbucket, or GitLab commit with your team on Slack. The time spent coding for the commit is included in the Slack message to your team.

Zoom

by WakaTime 🔮

See time spent in Zoom meetings on your WakaTime dashboard.



🤟 GitLab

by WakaTime 📀 See time spent coding per GitLab commit, issue, or pull request.



Paymo

by WakaTime 🔮 🕀 Sync your WakaTime stats with your team's Paymo timesheets.



Zube

by WakaTime 📀 See time spent coding per Zube ticket.

More information: Integrations

Built with security in mind



WakaTime Plugins are Open Source. Only file paths are sent, not file contents.

Developers decide which projects to share as a team and which to keep private.

Security infrastructure and AWS Cloud with SOC2

More information: Data & Privacy

More than 500k users



TJ Holowaychuk Creator of Express.js

"I love the insight WakaTime gives me for finding bottlenecks in my projects. With WakaTime I know exactly where my time went down to the file."



Maya Wright Software engineer

"WakaTime is brilliant! It makes me so much more productive."

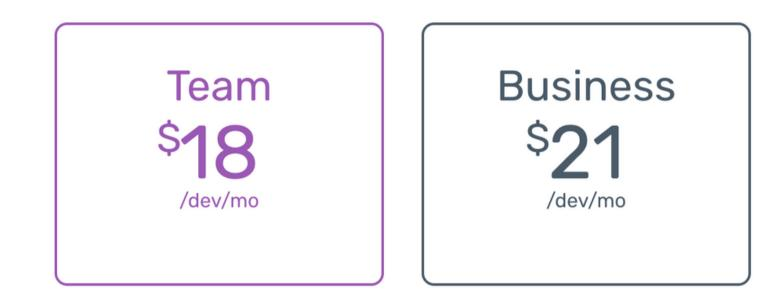


Robert Adams Software engineer

"You can't improve what you don't measure. I use WakaTime to measure my coding and improve my productivity."

Prices

monthly price plan



Team - from 1 to 100 dev Business - from 100 to 1.000 dev

E-mail: carlos@wakatime.com Book a demo <u>HERE</u>

More information: Pricing

yearly price plan





